


Intelligent Blocker ICE-1500





Born from the pursuit of precision - A masterpiece in blocking

NIDEK proudly introduces the ICE-1500, an elite intelligent blocker.

Precise blocking is the foundation for all lens processing.

Perfectly manufactured eyewear results in enhanced customer satisfaction.





System configurations

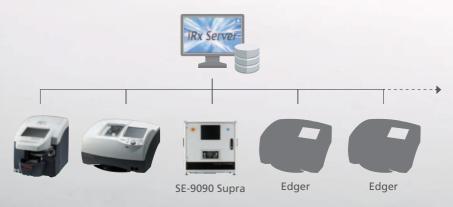
► Combination with ME-1500

► Combination with LEXCE series type D





► High-volume processing system*






Automatic lens blocking

The lens cup is easily set to the cup holder. The ICE-1500 incorporates exceptional ingenuity, which makes quick and accurate automatic blocking possible.





Lens clamp with multifunction mechanism

The flexible lens clamp design stabilizes the lens surface with optimal pressure for parallax-free blocking.



High resolution, multicolor LCD touch panel

The 8.4-inch multicolor display shows lens shape and layout information in actual size. Functions are represented with easy-to-understand icons for simple operation.

Data management function

Easy data management allows for more than 30,000 jobs/patterns storage and retrieval by frame manufacturer or type.





QR code reader compatible (optional)

PD and axis can automatically be entered in cooperation with the NIDEK auto lensmeter and intelligent refractor. The values read from the QR code are held in memory, which prevents mishandling of right and left lenses.



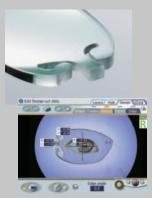
Design functions

Easy-design functionality with a stylus pen

Special functions such as design cut, facet, and partial step can be easily created with the touch of the stylus pen. Each screen can be magnified for easy viewing of the lens shape being created. In combination with NIDEK's multifunction edger, the ME-1500, the ICE-1500 promotes the creation of one-of-a-kind eyewear.



Step / partial step editor



Design cut editor

Automatic lens measurement

The ALM (Automatic Lens Measurement) function allows the operator to block a single vision lens without marking it up. Four measurement methods are available and can be selected depending on lens type.









Single Multi Progressive Demo

Shape imager measurement

The shape imager function provides precise digitization of lens shape and hole detection for rimless frames. In addition, measurements of partial step and design cut features are available.









Hole Design cut Partial step



Dependable built-in tracer

The reliable tracer utilizes less stylus pressure to enable less load on the frame.

High-wrap curve frame tracer

The variable fulcrum-stylus mechanism provides accurate measurement of a wide array of frames including high-wrap style.



*Available for the on-board tracer model

Simple one-touch demo lens tracing

The pattern setting unit provides single-step tracing operation.





Hole editor



Shape editor



Partial groove/bevel editor



Facet editor

ICE-1500 Specifications

Model	ICE-1500	ICE-1500NT
Lens size	Lens diameter: ø85 mm or less	←
Layout span Item to be entered	FPD: 30.00 to 99.50 mm	
	PD (or 1/2 PD): 30.00 to 99.50 mm (15.00 to 49.75 mm)	
	Height of the optical center: 0 to ±15.0 mm	←
	Size adjustment: 0 to ± 9.95 mm	,
	WD: 15.0 to 45.0 mm	
	EP: -6.0 to +6.0 mm	
	FPD (or DBL)	
	PD (or 1/2 PD)	
	Height of the optical center (frame center, BT height, PD height)	
	Cylinder axis	
	EP (height of the distance eye point of progressive lens)	
	Shape size	←
	Lens material (CR-39, Hi-index, Polyca., Acrylic, Trivex, Urethane, Glass)	
	Frame type (Metal, Plastic, Optyl, Two point, Nylor)	
	Processing mode (Auto, Guide, HC Auto, HC Guide, Step Auto, Step Guide, Flat)	
	Lens type (Single, Multi, Progressive, Demo lens)	
	CYL mode (+/- switching)	
	Job code	
Lens measuring mode	Single vision mode: Auto / Point mark detection	
	Multifocal mode: Segment detection	
	Progressive mode: Print mark / Print mark (angle) / Point mark detection	←
	Manual mode	
	Demo lens mode	
Shape imager function	Measurement range: 65.0 x 50.0 mm (±1.5 mm)	
	Hole position: 0.01 mm increments	←
	Hole diameter: Ø0.50 to 10.00 mm (0.01 mm increments)	
Tracing (built-in)	Tiole diameter. 90.50 to 10.00 mm (0.01 mm increments)	
Method	Automatic 3D binocular tracing	
FPD measurement	Available	
		None
Frame clamping	One-touch automatic clamping	None
Setting of stylus	Switchable between automatic and semiautomatic	
Measuring points	1,000 points	
Measurement accuracy	Frame tracing: ±0.05 mm	
Blocking method	Auto blocking	←
Display	8.4-inch SVGA color LCD touch panel	←
Interface	RS-232C: 3 ports	
	1 port for connection with a (first) lens edger	
	1 port for connection with a (second) lens edger	←
	1 port for connection with a barcode scanner	
	LAN: 1 port	
Power supply	100 to 240 V AC	
	50/60 Hz	←
Power consumption	110 VA	90 VA
Dimensions/mass	325 (W) x 510 (D) x 345 (H) mm / 21 kg	325 (W) x 510 (D) x 345 (H) mm / 17 kg
	12.8 (W) x 20.1 (D) x 13.6 (H) " / 46 lbs.	12.8 (W) x 20.1 (D) x 13.6 (H)" / 37 lbs.
Standard accessories	Power cord, RS-232C cable, Stylus pen, Spare fuses (two units), Lens clamp,	Power cord, RS-232C cable, Stylus pen, Spare fuse
		(two units), Lens clamp, Frame change holder,
	Frame change holder, Lens table cover, USB flash drive,	
	Shape measurement table, Dust cover, Ferrite core for LAN cable,	Lens table cover, USB flash drive, Shape
	Accessory case, Standard frame, Standard pattern, Stylus cover,	measurement table, Dust cover, Ferrite core for
	Pattern setting unit, Frame support attachment, Hexagonal wrench	LAN cable, Accessory case
Optional accessories	Barcode scanner (handy type), Barcode scanner (built-in type),	
	2D barcode scanner (handy type), Clay for partial step processing,	←
	Spatula for partial step processing, Blower brush	

Specifications and design are subject to change without notice.

QR Code is a registered trademark of DENSO WAVE INCORPORATED.

Trivex and CR-39 are registered trademarks of PPG Industries Ohio, Inc.

Optyl is a registered trademark of Safilo.

 $All other \ brand \ and \ product \ names \ are \ trademarks \ or \ registered \ trademarks \ of \ their \ respective \ companies.$



HEAD OFFICE (International Div.) 34-14 Maehama, Hiroishi-cho, Gamagori, Aichi 443-0038, JAPAN TEL: +81-533-67-8895 URL: www.nidek.com [Manufacturer]

TOKYO OFFICE (International Div.) 3F Sumitomo Fudosan Hongo Bldg., 3-22-5 Hongo, Bunkyo-ku, Tokyo 113-0033, JAPAN

TEL: +81-3-5844-2641

URL: www.nidek.com

NIDEK INC. 2040 Corporate Court, San Jose, CA 95131, U.S.A. TEL: +1-408-468-6400 +1-800-223-9044 (US Only) URL: usa.nidek.com

NIDEK S.A. Ecoparc, 9 rue Benjamin Franklin, 94370 Sucy En Brie, FRANCE TEL: +33-1-49 80 97 97

URL: www.nidek.fr

NIDEK TECHNOLOGIES S.R.L. Via dell'Artigianato, ITALY

6/A, 35020 Albignasego (Padova), TEL: +39 049 8629200/8626399 URL: www.nidektechnologies.it

NIDEK (SHANGHAI) CO., LTD. Rm3205,Shanghai Multi Media Park, No.1027 Chang Ning Rd, Chang Ning District, Shanghai, CHINA 200050 TEL: +86 021-5212-7942 URL: www.nidek-china.cn

NIDEK SINGAPORE PTE. LTD. 51 Changi Business Park Central 2, #06-14, The Signature 486066, SINGAPORE TEL: +65 6588 0389 URL: www.nidek.sg